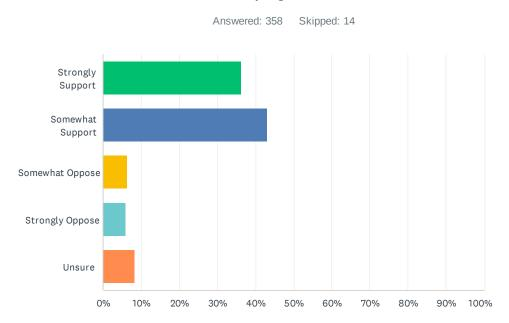
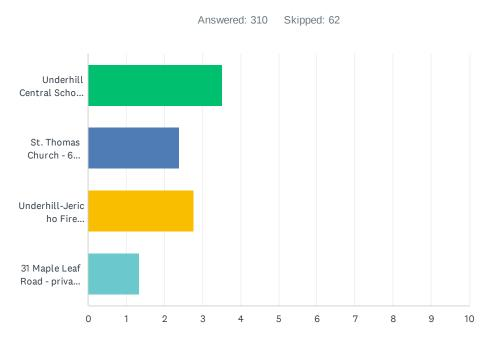
Q1 Would you support using ARPA funds to implement necessary stormwater upgrades identified in the 2018 Underhill Stormwater Master Plan, which will improve the water quality of our local streams and rivers and Lake Champlain - you can vote on the individual projects on the next page.



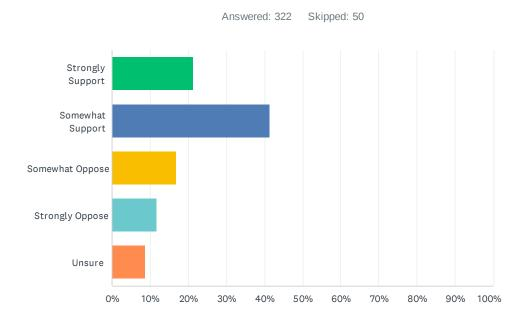
ANSWER CHOICES	RESPONSES	
Strongly Support	36.31%	130
Somewhat Support	43.02%	154
Somewhat Oppose	6.42%	23
Strongly Oppose	5.87%	21
Unsure	8.38%	30
TOTAL		358

Q2 Should the Town use ARPA funds for Stormwater upgrades, please rank in order of preference the priority Stormwater projects as identified in the 2018 Underhill Stormwater Master Plan, with 1 being the most desirable and 4 being least.



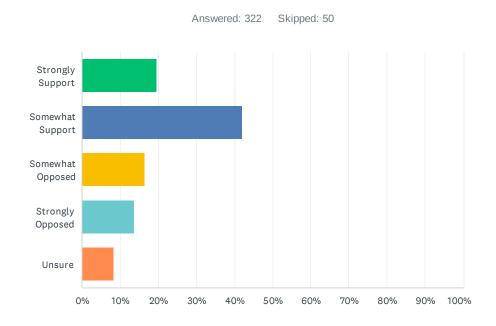
	1	2	3	4	TOTAL	SCORE
Underhill Central School - 6 Irish Settlement Rd.	62.21% 186	27.76% 83	9.36% 28	0.67% 2	299	3.52
St. Thomas Church - 6 Pleasant Valley Rd.	11.19% 33	28.47% 84	48.81% 144	11.53% 34	295	2.39
Underhill-Jericho Fire Department - 420 VT Route 15	24.58% 74	36.54% 110	30.56% 92	8.31% 25	301	2.77
31 Maple Leaf Road - private residence.	2.68%	7.69% 23	10.37% 31	79.26% 237	299	1.34

#### Q3 Do you support the Town using ARPA funds to upgrade the meeting space in the Town Hall?



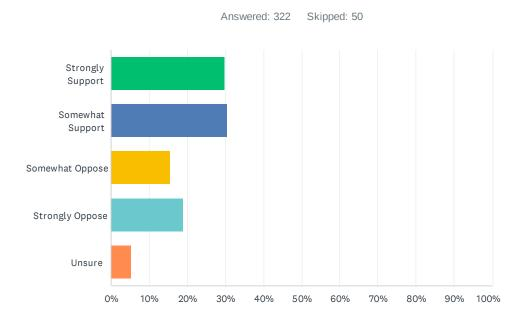
ANSWER CHOICES	RESPONSES	
Strongly Support	21.43%	69
Somewhat Support	41.30%	133
Somewhat Oppose	16.77%	54
Strongly Oppose	11.80%	38
Unsure	8.70%	28
TOTAL		322

#### Q4 Do you support the Town using ARPA funds to upgrade the Town's website to increase ease of use?



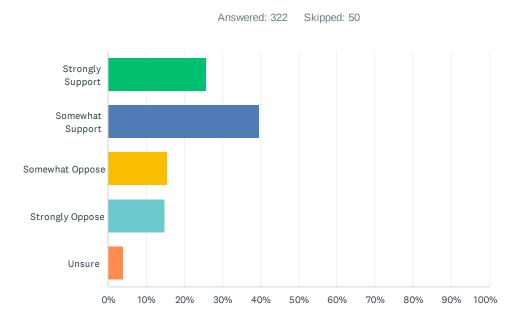
ANSWER CHOICES	RESPONSES	
Strongly Support	19.57%	63
Somewhat Support	41.93%	135
Somewhat Opposed	16.46%	53
Strongly Opposed	13.66%	44
Unsure	8.39%	27
TOTAL		322

#### Q5 Do you support the Town using ARPA funds to supply schools and daycares in Town with personal protective supplies and support in implementing COVID-19 mitigation strategies?



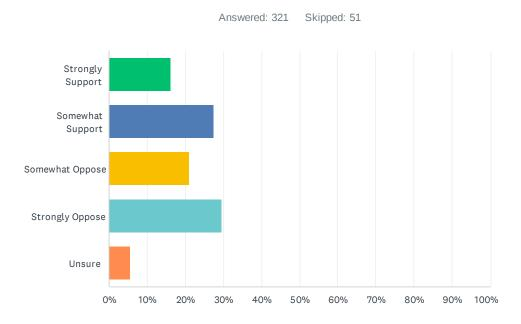
ANSWER CHOICES	RESPONSES	
Strongly Support	29.81%	96
Somewhat Support	30.43%	98
Somewhat Oppose	15.53%	50
Strongly Oppose	18.94%	61
Unsure	5.28%	17
TOTAL		322

# Q6 Do you support the Town using ARPA funds to provide needs based household assistance to residents for energy efficiency measures?



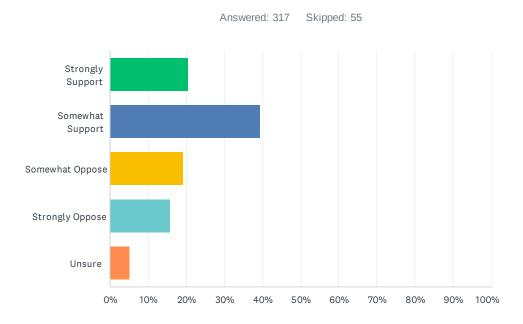
ANSWER CHOICES	RESPONSES	
Strongly Support	25.78%	83
Somewhat Support	39.75%	128
Somewhat Oppose	15.53%	50
Strongly Oppose	14.91%	48
Unsure	4.04%	13
TOTAL		322

# Q7 Do you support the Town using ARPA funds to provide needs based household assistance to residents for mortgage, rent, utilities, etc.?



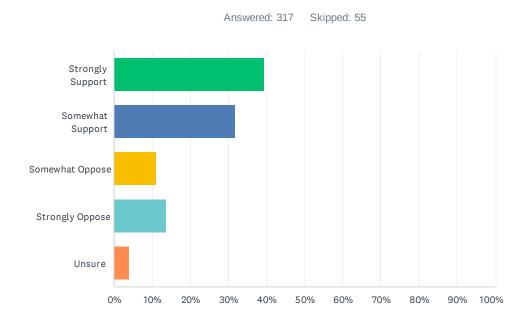
ANSWER CHOICES	RESPONSES	
Strongly Support	16.20%	52
Somewhat Support	27.41%	88
Somewhat Oppose	21.18%	68
Strongly Oppose	29.60%	95
Unsure	5.61%	18
TOTAL		321

# Q8 Do you support the Town using ARPA funds to provide assistance to local businesses impacted by the pandemic?



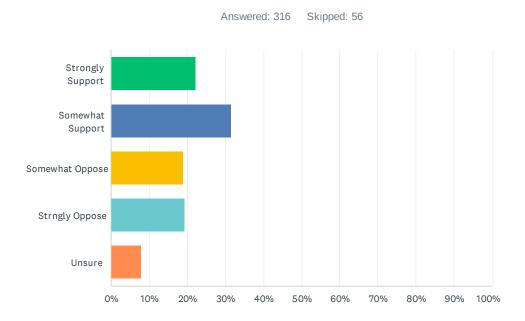
ANSWER CHOICES	RESPONSES	
Strongly Support	20.50%	65
Somewhat Support	39.43%	125
Somewhat Oppose	19.24%	61
Strongly Oppose	15.77%	50
Unsure	5.05%	16
TOTAL		317

#### Q9 Do you support the Town using ARPA funds to support after-school programs for low-income residents?



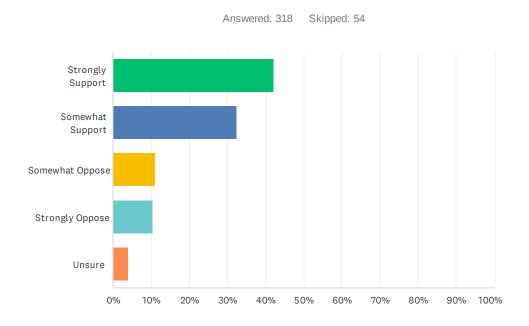
ANSWER CHOICES	RESPONSES	
Strongly Support	39.43%	125
Somewhat Support	31.86%	101
Somewhat Oppose	11.04%	35
Strongly Oppose	13.56%	43
Unsure	4.10%	13
TOTAL		317

#### Q10 Do you support the Town using ARPA funds to provide essential worker premium pay?



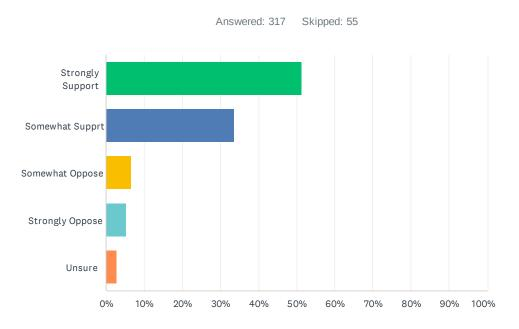
ANSWER CHOICES	RESPONSES	
Strongly Support	22.15%	70
Somewhat Support	31.65%	100
Somewhat Oppose	18.99%	60
Strngly Oppose	19.30%	61
Unsure	7.91%	25
TOTAL		316

#### Q11 Do you support the Town using ARPA funds, if eligible, to pay for eligible deferred maintenance at the Underhill Central School?



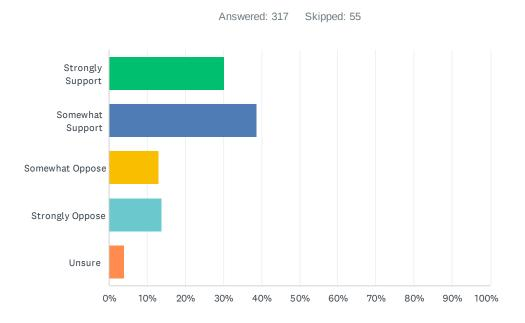
ANSWER CHOICES	RESPONSES	
Strongly Support	42.14%	134
Somewhat Support	32.39%	103
Somewhat Oppose	11.01%	35
Strongly Oppose	10.38%	33
Unsure	4.09%	13
TOTAL		318

#### Q12 Do you support the Town using ARPA funds to implement broadband infrastructure upgrades for unserved and underserved residents



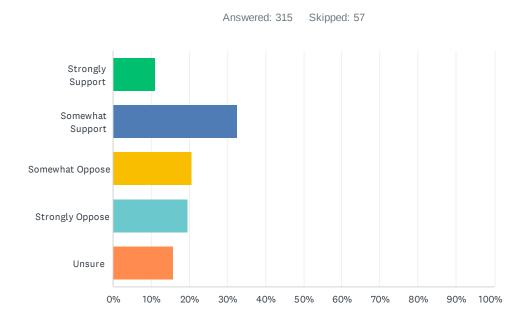
ANSWER CHOICES	RESPONSES	
Strongly Support	51.42%	163
Somewhat Supprt	33.75%	107
Somewhat Oppose	6.62%	21
Strongly Oppose	5.36%	17
Unsure	2.84%	9
TOTAL		317

# Q13 Do you support the Town using ARPA funds, if eligible, for Town Pond upgrades - e.g. replace fencing, upgrade parking, new play structure.



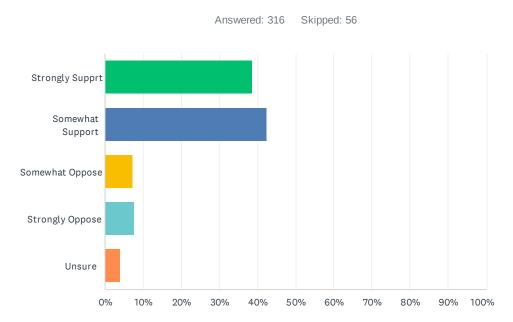
ANSWER CHOICES	RESPONSES	
Strongly Support	30.28%	96
Somewhat Support	38.80%	123
Somewhat Oppose	12.93%	41
Strongly Oppose	13.88%	44
Unsure	4.10%	13
TOTAL		317

#### Q14 Do you support the Town using ARPA funds, if eligible, to improve the Crane Brook parking area?



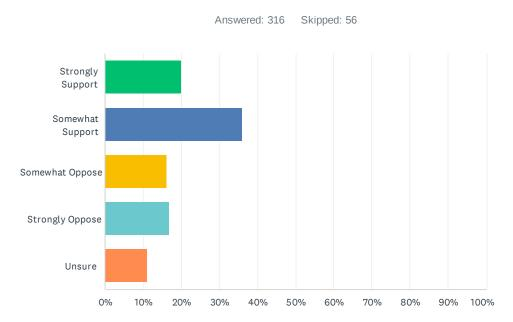
ANSWER CHOICES	RESPONSES	
Strongly Support	11.11%	35
Somewhat Support	32.70%	103
Somewhat Oppose	20.63%	65
Strongly Oppose	19.68%	62
Unsure	15.87%	50
TOTAL		315

# Q15 Do you support the Town using ARPA funds, if eligible, to cover the cost of maintenance to our recreational facilities that have seen increased use and wear during the pandemic (Town Pond, Skating Rink, Tomasi Meadow)?



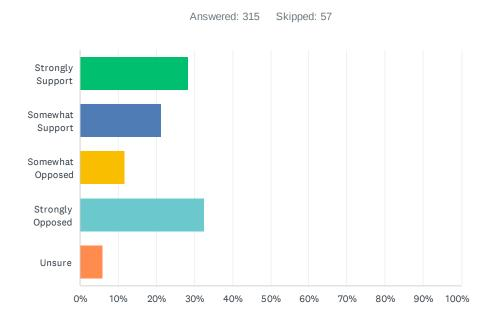
ANSWER CHOICES	RESPONSES	
Strongly Supprt	38.61%	122
Somewhat Support	42.41%	134
Somewhat Oppose	7.28%	23
Strongly Oppose	7.59%	24
Unsure	4.11%	13
TOTAL		316

Q16 Do you support the Town using ARPA funds to conduct a wastewater feasibility study for the Town Pond & Old Schoolhouse properties to determine if a wastewater system could be installed to serve the properties?



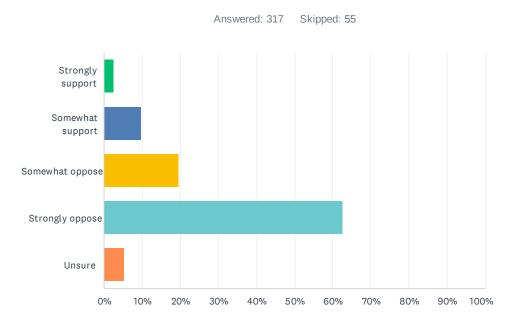
ANSWER CHOICES	RESPONSES	
Strongly Support	19.94%	63
Somewhat Support	36.08%	114
Somewhat Oppose	16.14%	51
Strongly Oppose	16.77%	53
Unsure	11.08%	35
TOTAL		316

#### Q17 Do you support the Town using ARPA funds in collaboration with the Town of Jericho, if eligible, to build a community pool at Mills Riverside Park



ANSWER CHOICES	RESPONSES	
Strongly Support	28.25%	89
Somewhat Support	21.27%	67
Somewhat Opposed	11.75%	37
Strongly Opposed	32.70%	103
Unsure	6.03%	19
TOTAL		315

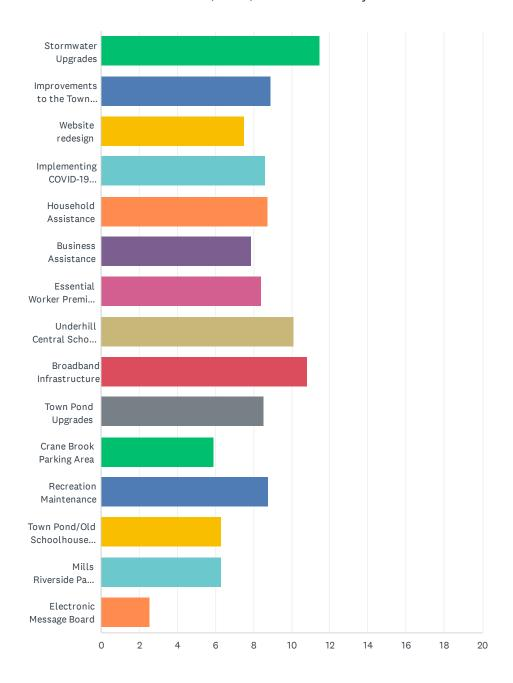
# Q18 Do you support the Town using ARPA funds, if eligible, to install an electronic message board in the Underhill Flats area (location TBD) for conveying community information (e.g. something like Clark's truck center)?



ANSWER CHOICES	RESPONSES	
Strongly support	2.52%	8
Somewhat support	9.78%	31
Somewhat oppose	19.56%	62
Strongly oppose	62.78%	199
Unsure	5.36%	17
TOTAL		317

Q19 Please rank, in order of preference, the ideas proposed in the preceding questions beginning with number 1 as your most preferred use of the ARPA funds.

Answered: 296 Skipped: 76



	1	2	3	4	5	6	7	8	9	10	11	12	13	14	15	TOTAL	SCORE
Stormwater Upgrades	28.67% 82	16.43% 47	6.64% 19	7.69% 22	6.64% 19	6.64% 19	6.29% 18	4.55% 13	3.15% 9	2.80% 8	3.85% 11	2.45% 7	1.05% 3	2.45% 7	0.70%	286	11.48
Improvements to the Town Office meeting space	5.52% 16	11.72% 34	9.31% 27	5.52% 16	7.93% 23	5.86% 17	7.93% 23	8.97% 26	6.21% 18	6.21% 18	5.86% 17	7.93% 23	5.86% 17	3.45%	1.72% 5	290	8.91
Website redesign	2.49% 7	3.56% 10	11.39% 32	7.12% 20	3.56% 10	6.41% 18	7.12% 20	4.98% 14	7.83% 22	7.83% 22	7.12% 20	8.19% 23	10.68% 30	7.83% 22	3.91% 11	281	7.49
Implementing COVID-19 mitigation strategies in local schools	6.74% 19	8.51% 24	7.45% 21	9.93% 28	6.38%	10.99%	4.61% 13	6.03%	6.03% 17	4.26% 12	5.67% 16	6.38%	5.32% 15	5.32% 15	6.38%	282	8.61
Household Assistance	6.36% 18	4.95% 14	8.48% 24	8.13% 23	9.89% 28	6.71% 19	10.95% 31	9.19% 26	6.71% 19	5.30% 15	4.59% 13	6.01% 17	6.36% 18	3.53% 10	2.83%	283	8.75
Business Assistance	1.41% 4	3.89% 11	5.65% 16	7.42% 21	8.13% 23	13.07% 37	4.95% 14	8.83% 25	7.77% 22	7.07% 20	10.25% 29	9.54% 27	6.36% 18	4.24% 12	1.41%	283	7.89
Essential Worker Premium Pay	3.83%	4.88% 14	8.36% 24	6.62% 19	10.45% 30	6.62% 19	11.85% 34	8.36% 24	6.62% 19	7.67% 22	4.88% 14	5.92% 17	5.57% 16	5.23% 15	3.14%	287	8.39
Underhill Central School Deferred Maintenance	9.61% 27	10.32% 29	9.25% 26	12.10% 34	6.05% 17	7.83% 22	9.61% 27	11.74% 33	8.19% 23	6.05% 17	4.27% 12	2.14%	1.07%	1.07%	0.71%	281	10.09
Broadband Infrastructure	19.10% 55	12.50% 36	11.11% 32	7.29% 21	10.42% 30	5.56% 16	5.56% 16	4.51% 13	10.07% 29	5.21% 15	2.08%	2.78%	2.43% 7	1.39%	0.00%	288	10.83
Town Pond Upgrades	3.21% 9	7.86% 22	7.50% 21	6.43% 18	5.71% 16	6.43% 18	8.21% 23	8.57% 24	11.07% 31	14.64% 41	11.07% 31	3.93% 11	2.86%	2.50% 7	0.00%	280	8.53
Crane Brook Parking Area	0.00%	2.12%	2.47%	2.83%	2.83%	4.59% 13	4.95% 14	6.36% 18	7.77% 22	10.25% 29	16.96% 48	17.31% 49	10.95% 31	9.19% 26	1.41%	283	5.91
Recreation Maintenance	4.95% 14	5.65% 16	4.95% 14	12.72% 36	10.60% 30	8.48% 24	6.71% 19	6.01% 17	6.71% 19	8.13% 23	7.07% 20	13.43% 38	3.53% 10	1.06%	0.00%	283	8.78
Town Pond/Old Schoolhouse Wastewater Feasibility Study	0.35%	3.18%	5.30%	4.24% 12	5.30% 15	4.59% 13	6.36%	7.07% 20	4.24% 12	6.71%	9.54% 27	8.48% 24	24.73% 70	7.07%	2.83%	283	6.30
Mills Riverside Park	9.64% 27	6.43% 18	2.14%	3.93% 11	6.07% 17	4.29% 12	2.86%	2.50% 7	4.29% 12	3.57% 10	3.21%	2.14%	5.00% 14	32.14% 90	11.79% 33	280	6.32

#### SurveyMonkey

Community	
Pool	

Electronic	0.72%	0.36%	1.45%	0.72%	1.45%	1.81%	1.45%	0.72%	2.17%	2.90%	2.17%	2.17%	6.88%	11.96%	63.04%		
Message	2	1	4	2	4	5	4	2	6	8	6	6	19	33	174	276	2.56
Board																	

#### Q20 Please enter here any additional suggestions for the use of Underhill's ARPA funds

Answered: 130 Skipped: 242